# SAMSUNG FIBEROPTICS

# 62.5/125 µm Multi-mode Optical Fiber

# **Product Information**

SAMSUNG 62.5/125  $\mu$ m multi-mode optical fiber is a graded index fiber with a 62.5  $\mu$ m core and 125  $\mu$ m cladding diameter. It is suitable for fiber optic networks based on Ethernet, Fibre Channel, FDDI, ATM, and Token Ring protocols. It offers superior performance and reliability for backbone, riser, and horizontal applications in premise networks.

PI-1216 ISSUED : 06/02

#### **FEATURES / BENEFITS**

- Optimized for 850 nm and 1300 nm dual wavelength ranges
- Coated with a high performance dual acrylate coating for long-term reliability
- Excellent compatibility with any commercial fiber in legacy network systems

#### **APPLICATIONS**

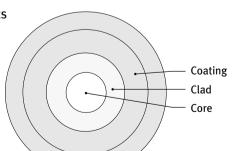
• Local Area Networks and campus networks with high data-rate voice, video and data communication systems using LEDs, VCSEL or Fabry-Perot lasers

#### **QUALITY TESTING**

- Every spool of fiber is tested to assure top quality and performance
- All test procedures comply with ITU recommendations, IEC and EIA Standards

#### DESIGN

- Core Center of the optical fiber, which carries the light
- **Clad** Confines the light to the core, using total internal reflection principles
- **Coating** A dual layer provides a microbend free environment, which also protects the optical fiber from external influences and absorbs shear forces







# SF-MM6

# 62.5/125 µm Multi-mode Optical Fiber

## **OPTICAL SPECIFICATIONS**

#### **ATTENUATION AND BANDWIDTH**

Parameters		Premium	Standard	
Attenuation (dB/km)	@ 850 nm	≤ 2.8	≤ 3.1	
	@ 1300 nm	≤ 0.7	≤ 0.8	
Point Discontinuity (@ 850 nm & 1300 nm)		≤0.	$\leq$ 0.10 dB	
Bandwidth (MHz·km)	@ 850 nm	≥ 200	≥ 160	
	@ 1300 nm	≥ 500	≥ 400	

• 0.275 ± 0.015

Note) Other attenuation and bandwidth cells are available on request

#### MACROBENDING LOSS

Mandrel Diameter (mm)	Number of Turns	Wavelength (nm)	Induced Attenuation (dB)
75	100	850 / 1300	≤ 0.5

### **DIMENSIONAL SPECIFICATIONS**

Parameters		Unit	Specification
Glass	Core Diameter	μm	$62.5\pm3.0$
	Clad Diameter	μm	125.0 ± 1.0
	Clad Non-Circularity	%	≤ 2.0
	Core-Clad Concentricity Error	μm	≤ <b>3.0</b>
Coating	Coating Diameter	μm	245 ± 10
	<b>Coating Concentricity Error</b>	μm	≤ 10.0

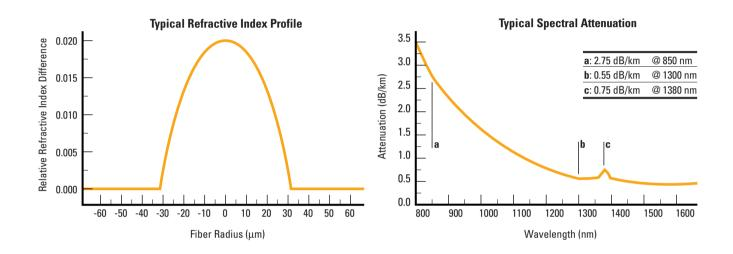
#### **STANDARD FIBER LENGTH**

• 1.1 ~ 8.8 km per spool

# SF-MM6

### **MECHANICAL & ENVIRONMENTAL SPECIFICATIONS**

Parameters	Specifications
Proof Test Level	≥ 100 kpsi
Temperature Dependence ( -60°C ~ +85°C)	$\leq$ 0.2 dB/km $@$ 850 nm & 1300 nm
TempHumidity Cycling (-10°C ~ +85°C, 98% RH)	$\leq$ 0.2 dB/km $@$ 850 nm & 1300 nm
Coating Strip Force	1.3 ~ 5.5 N



### **ORDERING INFORMATION**

Product Type	Description	Specification (x)
SF-MM6 - x	62.5/125 μm Multi-mode fiber	P : Premium S : Stadard

 $\star$  Change  $\times$  in the left column with the code in the right column for your choice

## PACKAGING AND TEST CERTIFICATION

#### PACKAGING

• Optical fiber is wound on a shipping spool for which dimensions are:

248 mm

95 mm

150 mm

160 mm

- **a** = width of outside flanges 120 mm
- **b** = flange diameter
- **c** = width of inside flanges
- **d** = barrel out-diameter
- **e** = bore diameter
- $\mathbf{f} = \text{wing diameter}$

#### LABEL

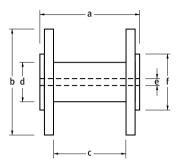
• A label attached to each shipping spool contains at least the following information:

25.4 + 0.5 / -0.1 mm

- Fiber I.D.
- Fiber Length
- Attenuation at 850 nm & 1300 nm
- Bandwidth at 850 nm & 1300 nm

#### **TEST CERTIFICATION**

- One copy of a test certification sheet is enclosed in the shipping carton.
- The sheet contains at least the following information.
- Fiber I.D.
- Fiber Length
- Attenuation at 850 nm & 1300 nm
- Bandwidth at 850 nm & 1300 nm
- Numerical Aperture
- Geometries of the fiber and coating





SAMSUNG ELECTRONICS REGISTERED TO ISO9001 CERTIFICATE NO.9243



SAMSUNG ELECTRONICS REGISTERED TO TL9000 CERTIFICATE NO.9243

# www.samsungfiberoptics.com

#### **Samsung Electronics Fiberoptics Division**

7th Floor, Samsung Main Building 250, 2-Ga, Taepyung-Ro, Chung-Gu, Seoul, Korea 100-742 Tel: +82-2-751-2529 Fax: +82-2-751-2687 e-mail: fiberoptics@samsung.com

#### **Samsung Telecommunications America**

1130E, Arapaho Road, Richardson, TX 75081 Toll Free Number: 1-877-ssoptic / 1-877-776-7842 Fax: 1-972-761-7349

# Please contact us for more information on Samsung Fiber Optic Products © 2002 Samsung Electronics Co., Ltd. All Rights Reserved.

\*Samsung Electronics reserves the right to improve, enhance and modify the features and specifications of Samsung Electronics fiber optic products without prior notification. 020601 Printed in Korea.

SAMSUNG ELECTRONICS REGISTERED TO ISO14001 CERTIFICATE NO.9872



SAMSUNG ELECTRONICS REGISTERED TO ISO18001 CERTIFICATE NO.9872